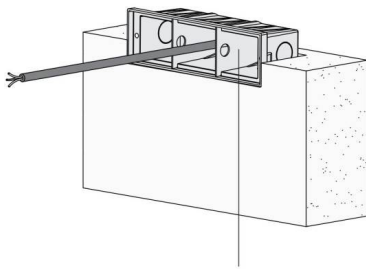


- Installation and wiring of luminaire must be in accordance with all applicable local codes.
- Installation, inspection, and maintenance of luminaires should be performed by a qualified electrician.
- **DO NOT** make or alter any open holes in the luminaire. Do not modify the luminaire.
- **DO NOT** install damaged product.
- Make sure electrical power is OFF before and during installation and maintenance.
- Make sure the equipment is properly grounded.
- Make sure the supply voltage is same as the rated fixture voltage.

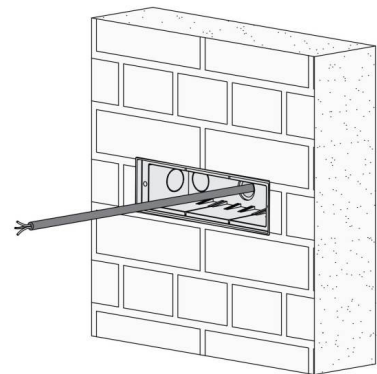


## Step 1



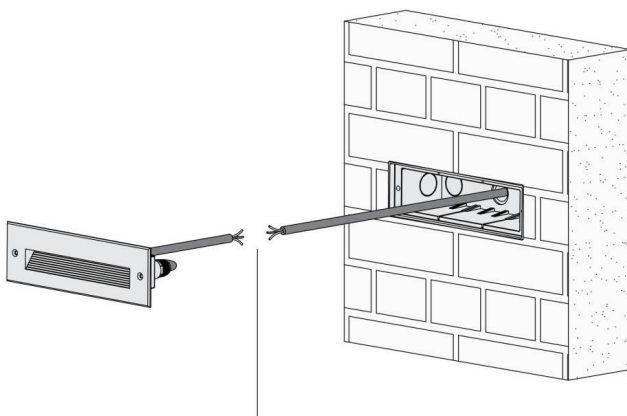
Insert support plates to prevent deformation of the recessed sleeve

## Step 2



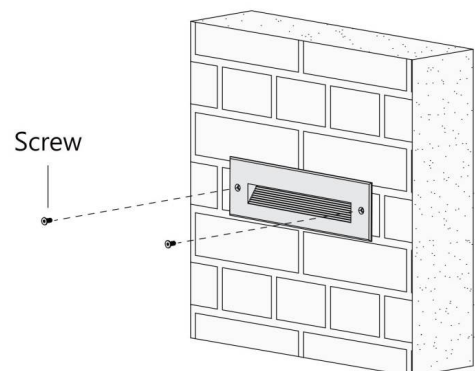
Finish the installation of concrete surface materials and remove the support plates

## Step 3



Connect the power cable

## Step 4



Install the light fixture on the wall