## INDOOR / INDUSTRIAL / DRACO II / **DRACO II**

## Item code 86.I016.2432.02



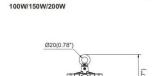


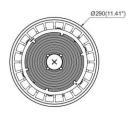
- Installation and wiring of luminaire must be in accordance with all applicable local codes.
- Installation, inspection, and maintenance of luminaires should be performed by a qualified electrician.
- DO NOT make or alter any open holes in the luminaire. Do not modify the luminaire.
- DO NOT install damaged product.
- Make sure electrical power is OFF before and during installation and maintenance.
- Make sure the equipment is properly grounded.
- Make sure the supply voltage is same as the rated fixture voltage.

# **LED High Bay Light**

# Installation Instructions

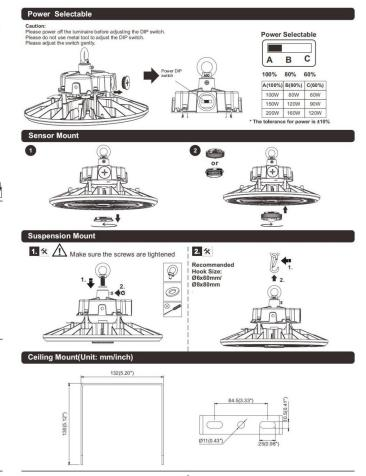






| Product Specifications    | 100W  | 150W                            | 200W                                |
|---------------------------|---|---------------------------------|-------------------------------------|
| Input Voltage             | 100-27TVAC / 120-27TVAC / 100-240VAC / 220-240VAC (Subject to the input voltage on nameplate) |                                 |                                     |
| Power Frequency           | 50 / 60 Hz  |                                 |                                     |
| Outlook Dimensions        | Ø290x167mm(Ø11.41*x6.57*)   |                                 |                                     |
| Luminaire Net Weight(±6%) | 1.9kg(4.19Lbs)  |                                 |                                     |
| Working Temperature       | -30°C to +50°C  | (-22°F to +122°F)               | -30°C to +45°C<br>(-22°F to +113°F) |
| Storing Temperature       |   | -40°C to +70°C(-40°F to +158°F) |                                     |

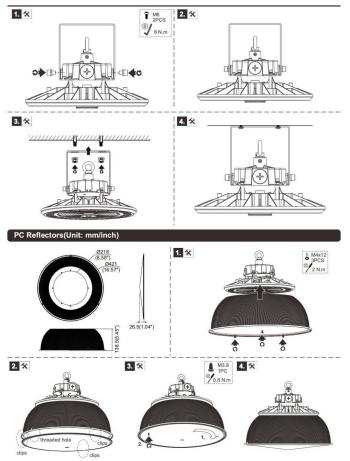
<sup>\*</sup> Please subject to actual product for accurate weight





## Item code 86.I016.2432.02





3

