INDOOR / INDUSTRIAL / DRACO II / **DRACO II**

Item code 86.I016.2442.02

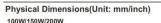


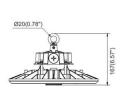


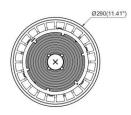
- Installation and wiring of luminaire must be in accordance with all applicable local codes.
- Installation, inspection, and maintenance of luminaires should be performed by a qualified electrician.
- DO NOT make or alter any open holes in the luminaire. Do not modify the luminaire.
- DO NOT install damaged product.
- Make sure electrical power is OFF before and during installation and maintenance.
- Make sure the equipment is properly grounded.
- Make sure the supply voltage is same as the rated fixture voltage.

LED High Bay Light

Installation Instructions

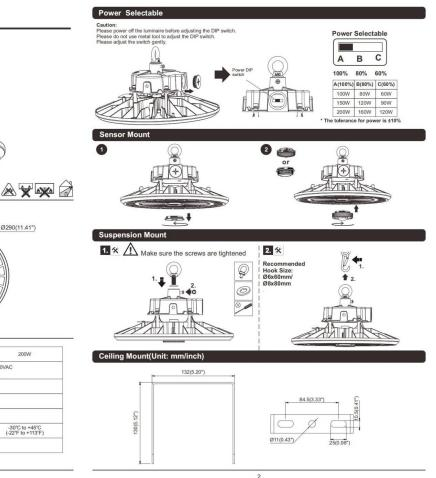






| Product Specifications | 100W | 150W | 200W |
|---------------------------|---|------------------|-------------------------------------|
| Input Voltage | 100-27TVAC / 120-27TVAC / 100-240VAC / 220-240VAC (Subject to the input voltage on nameplate) | | |
| Power Frequency | 50 / 60 Hz | | |
| Outlook Dimensions | Ø290x167mm(Ø11.41*x6.57*) | | |
| Luminaire Net Weight(±6%) | 1.9kg(4.19Lbs) | | |
| Working Temperature | -30°C to +50°C | -22°F to +122°F) | -30°C to +45°C (-22°F to +113°F) |
| Storing Temperature | -40°C to +70°C(-40°F to +158°F) | | |

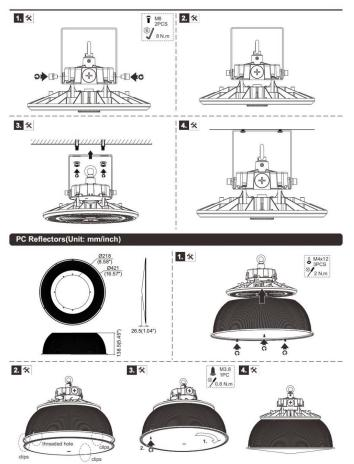
^{*} Please subject to actual product for accurate weight





Item code 86.I016.2442.02





3

