INDOOR / INDUSTRIAL / DRACO II / **DRACO II**

Item code 86.I016.3443.02





- Installation and wiring of luminaire must be in accordance with all applicable local codes.
- Installation, inspection, and maintenance of luminaires should be performed by a qualified electrician.
- DO NOT make or alter any open holes in the luminaire. Do not modify the luminaire.
- DO NOT install damaged product.
- Make sure electrical power is OFF before and during installation and maintenance.
- Make sure the equipment is properly grounded.
- Make sure the supply voltage is same as the rated fixture voltage.

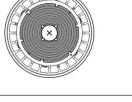
LED High Bay Light

Installation Instructions





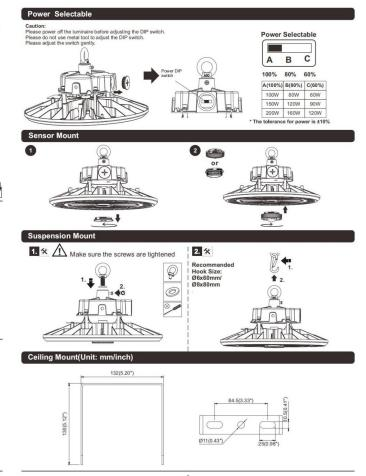




Ø290(11.41")

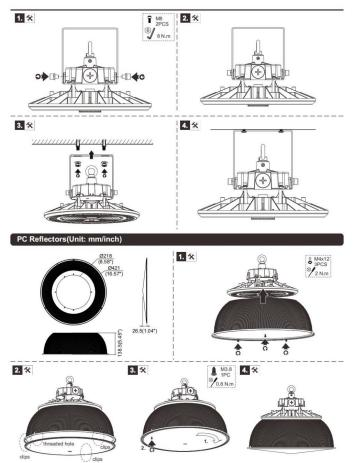
Product Specifications	100W	150W	200W	
Input Voltage	100-27TVAC / 120-27TVAC / 100-240VAC / 220-240VAC (Subject to the input voltage on nameplate)			
Power Frequency	50 / 60 Hz			
Outlook Dimensions	Ø290x167mm(Ø11.41*x6.57*)			
Luminaire Net Weight(±6%)	1.9kg(4.19Lbs)			
Working Temperature	-30°C to +50°C	(-22°F to +122°F)	-30°C to +45°C (-22°F to +113°F)	
Storing Temperature		-40°C to +70°C(-40°F to +158°F)		

^{*} Please subject to actual product for accurate weight









3

