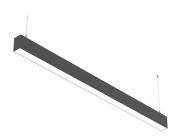
INDOOR / LINEAR SYSTEMS / SLINE

Item code 86.L001.2303.02






- Installation and wiring of luminaire must be in accordance with all applicable local codes.
- Installation, inspection, and maintenance of luminaires should be performed by a qualified
- electrician.
- DO NOT make or alter any open holes in the luminaire. Do not modify the luminaire.
- DO NOT install damaged product.
- Make sure electrical power is OFF before and during installation and maintenance.
- Make sure the equipment is properly grounded.
- Make sure the supply voltage is same as the rated fixture voltage.

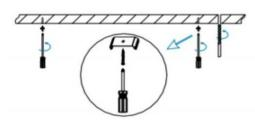
INDOOR / LINEAR SYSTEMS / SLINE

Item code 86.L001.2303.02

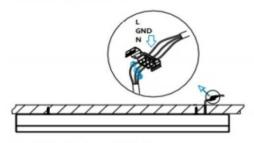




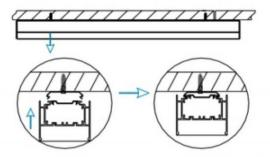




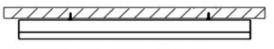
1.Install the setscrews.



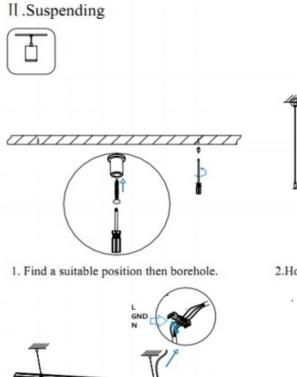
3.Connect the power cable.



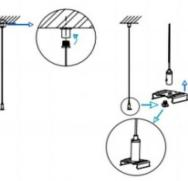
2.Put the snap-fit into the setscrews and lock it tightly.



4. Adjust the lamp's angle and clean it.



3.Connect the wire by junction box poweroff simultaneously.



2.Hook mounted.



4.Adjust the position of the fixture and clean it.

