## INDOOR / LINEAR SYSTEMS / SLINE

## Item code 86.L001.2403.01





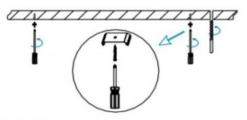
- Installation and wiring of luminaire must be in accordance with all applicable local codes.
- Installation, inspection, and maintenance of luminaires should be performed by a qualified electrician.
- $\bullet$  DO NOT make or alter any open holes in the luminaire. Do not modify the luminaire.
- DO NOT install damaged product.
- Make sure electrical power is OFF before and during installation and maintenance.
- Make sure the equipment is properly grounded.
- Make sure the supply voltage is same as the rated fixture voltage.



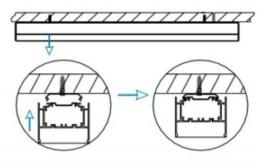


I .Ceiling Mounted

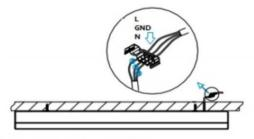




1.Install the setscrews.



2.Put the snap-fit into the setscrews and lock it tightly.



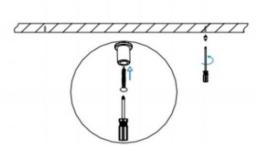
3. Connect the power cable.



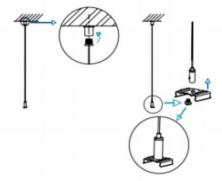
4. Adjust the lamp's angle and clean it.

## II .Suspending

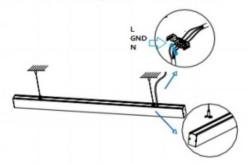




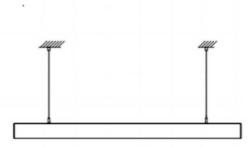
1. Find a suitable position then borehole.



2. Hook mounted.



3. Connect the wire by junction box poweroff simultaneously.



4. Adjust the position of the fixture and clean it.