INDOOR / LINEAR SYSTEMS / SLIMLINE

Item code 86.L003.2391.03





- Installation and wiring of luminaire must be in accordance with all applicable local codes.
- Installation, inspection, and maintenance of luminaires should be performed by a qualified
- electrician.
- DO NOT make or alter any open holes in the luminaire. Do not modify the luminaire.
- DO NOT install damaged product.
- Make sure electrical power is OFF before and during installation and maintenance.
- Make sure the equipment is properly grounded.
- Make sure the supply voltage is same as the rated fixture voltage.



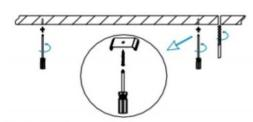
INDOOR / LINEAR SYSTEMS / SLIMLINE

Item code 86.L003.2391.03

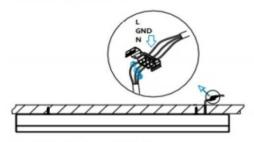


I .Ceiling Mounted

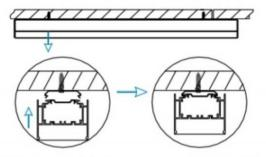




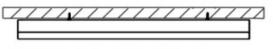
1.Install the setscrews.



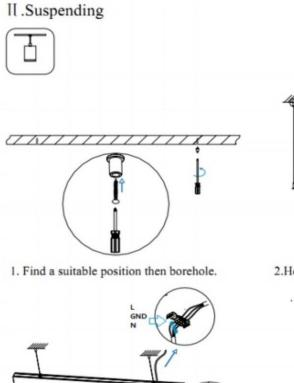
3.Connect the power cable.

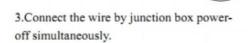


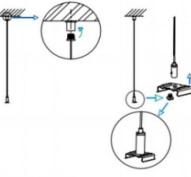
2.Put the snap-fit into the setscrews and lock it tightly.



4. Adjust the lamp's angle and clean it.







2.Hook mounted.



4.Adjust the position of the fixture and clean it.

