## INDOOR / LINEAR SYSTEMS / IPLINE / IPLINE

## Item code 86.L004.1401.02





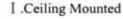
- Installation and wiring of luminaire must be in accordance with all applicable local codes.
- Installation, inspection, and maintenance of luminaires should be performed by a qualified
- electrician.
- DO NOT make or alter any open holes in the luminaire. Do not modify the luminaire.
- DO NOT install damaged product.
- Make sure electrical power is OFF before and during installation and maintenance.
- Make sure the equipment is properly grounded.
- Make sure the supply voltage is same as the rated fixture voltage.



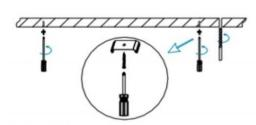
## INDOOR / LINEAR SYSTEMS / IPLINE / IPLINE

Item code 86.L004.1401.02

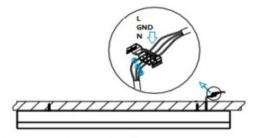




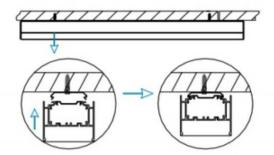




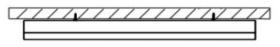
1.Install the setscrews.



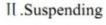
3.Connect the power cable.



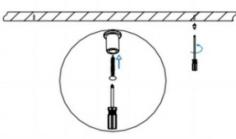
2.Put the snap-fit into the setscrews and lock it tightly.



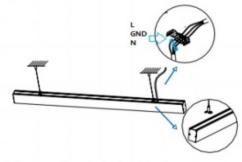
4. Adjust the lamp's angle and clean it.



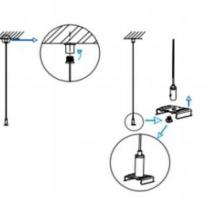




1. Find a suitable position then borehole.



 Connect the wire by junction box poweroff simultaneously.



2.Hook mounted.



 Adjust the position of the fixture and clean it.



INDOOR / LINEAR SYSTEMS / IPLINE / IPLINE

Item code 86.L004.1401.02



