WALL LIGHT - UP&DOWNT

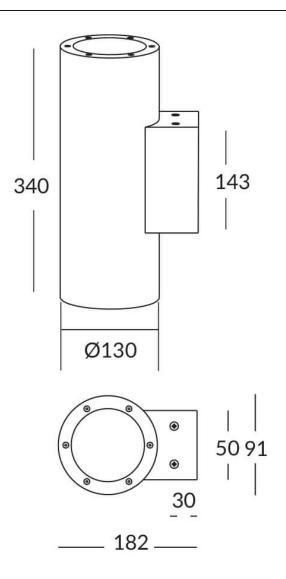
Item code 86.0W09.4323.03



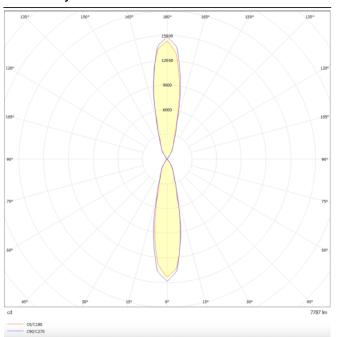


Scheme



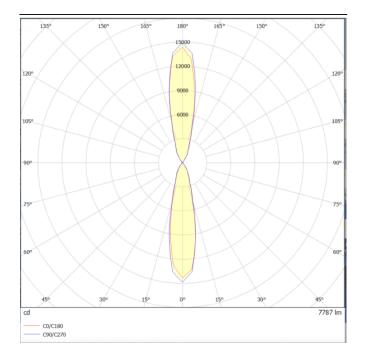


## Photometry









## **UP&DOWNT**

UP&DOWNT is a wall light with round design emitting light up and down. With a size of Ø130mmx340mm has a power of 2x18W and two reflectors up&down of 22 degrees beam angle.With a real lumen output of 3234lm, and an efficiency of 89.83lm/W. Is made in Die Cast Aluminium Body, Tempered Glass Cover and has an IP65 and an IK10 degree of protection. DALI driver. Finished in Grey color.

ltem code	86.0W09.4323.03 Outdoor					
Product type						
Category	Wall	Wall Light				
Family	UP&I	UP&DOWNT				
Pictograms		50 60 Hz	220 240 V	≻  850°	<b>CRI</b> 80	
	SDCM 3	CE	Driver INCL.		50000h L70 <b>B</b> 10	
	<b>IP</b> 65	IK 05/10				

Product			
Real power (W)	18		
Real luminous flux (Lm)	3234		
Luminous efficiency (Lm/W)	89.83		
Beam angle (º)	22		
Life time (h)	50000h L70B10		
IP	65		
Electrical class insulation	Class I		
Colour	Grey		
Chip Brand	NICHIA		
Control gear included	Yes		
Control gear	DALI		
Colour temperature (K)	3000		
Colour consistency (SDCM)	SDCM<3		
CRI	80		
ІК	IK10		

