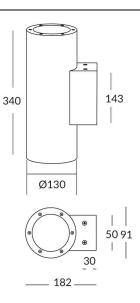
WALL LIGHT - UP&DOWN TUBE

Item code 86.0W09.4331.01




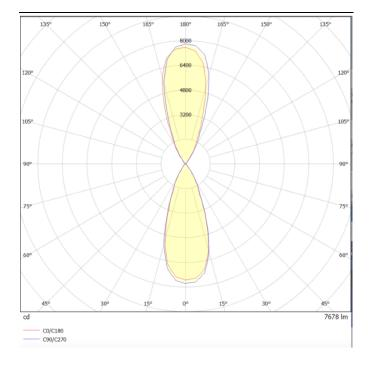


Scheme



Photometry





UP&DOWN TUBE

UP&DOWNT is a wall light with round design emitting light up and down. With a size of Ø130mmx340mm has a power of 2x18W and two reflectors up&down of 38 degrees beam angle.With a real lumen output of 3234lm, and an efficiency of 89.83lm/W. Is made in Die Cast Aluminium Body, Tempered Glass Cover and has an IP65 and an IK10 degree of protection. ON-OFF driver. Finished in White color.

ltem code	86.OW09.4331.01
Product type	Indoor
Category	Wall Light
Family	UP&DOWN TUBE
Pictograms	(→ 50 Hz 220 V)→ CRI 60 Hz 240 V 850° CRI 80
	SDCM 3 CE Driver INCL. 50000h L70B10
	IP IK 65 05/10

Product	
Real power (W)	18
Real luminous flux (Lm)	3234
Luminous efficiency (Lm/W)	89.83
Beam angle (º)	38
Life time (h)	50000h L70B10
IP	65
Electrical class insulation	Class I
Colour	White
Control gear included	Yes
Control gear	ON-OFF
Colour temperature (K)	3000
Colour consistency (SDCM)	SDCM<3
CRI	80
ІК	10

