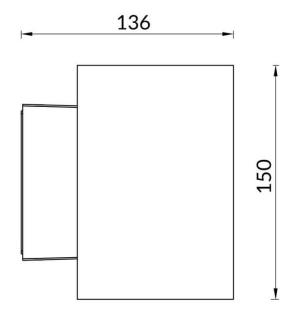
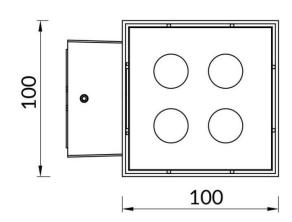




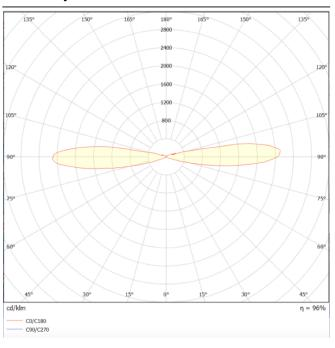
Scheme







Photometry



Cube

Lavov Wall fixture from the family Cube with a power of 2X20W and an optics 25+25 degrees . CCT 3000K. With a total lumen output of 4000 lm and a luminous efficiency of 109,25lm/W. ON-OFF driver. Made in die cast aluminum and finished in white color. IP65 degree of protection.

Item code	86.OW11.2301.01 Outdoor					
Product type						
Category	Wall Light					
Family	Cube					
Pictograms		50 60 Hz	²²⁰ ₂₄₀ V	> 850°	CRI 80	
	SDCM 3	ce	Driver INCL.	50000h L 70 B 10	IP 65	
	IK 08					

Product			
Real power (W)	2X9		
Real luminous flux (Lm)	1900		
Luminous efficiency (Lm/W)	105.5		
Beam angle (º)	25+25		
Life time (h)	50000h L70B10		
IP	65		
Colour	white		
Control gear included	yes		
Control gear	ON-OFF		
Light source	LED		
Type of LED	SAMSUNG 351C CHIPS		
Colour temperature (K)	3000		
IK	IK08		