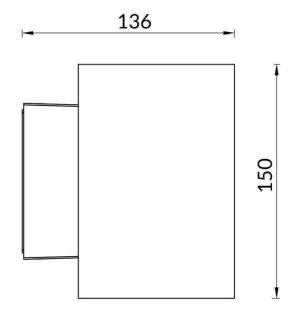
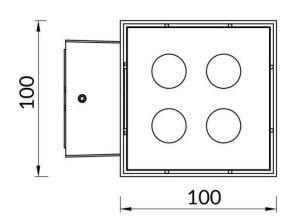




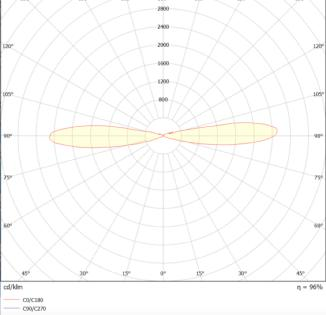
Scheme







**Photometry** 



## Cube

Lavov Wall fixture from the family Cube with a power of 2X20W and an optics 25+25 degrees . CCT 3000K. With a total lumen output of 4000 lm and a luminous efficiency of 109,25lm/W. ON-OFF driver. Made in die cast aluminum and finished in black color. IP65 degree of protection.

Item code	86.0W11.2301.02 Indoor Wall Fixtures & Reading lights Cube					
Product type						
Category						
Family						
Pictograms		50 60 Hz	<sup>220</sup> <sub>240</sub> V	∑  850°	CRI 80	
	SDCM 3	C€	Driver INCL.	50000h L70 <b>B</b> 10	<b>IP</b> 65	
	IK 08					

Product			
Real power (W)	2X9		
Real luminous flux (Lm)	1900		
Luminous efficiency (Lm/W)	105.5		
Beam angle (º)	25+25		
Life time (h)	50000h L70B10		
IP	65		
Colour	black		
Control gear included	yes		
Control gear	ON-OFF		
Light source	LED		
Type of LED	SAMSUNG 351C CHIPS		
Colour temperature (K)	3000		
IK	IK08		