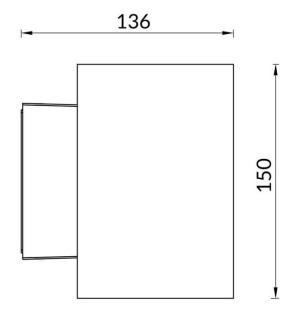
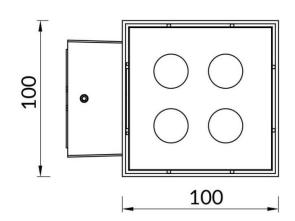




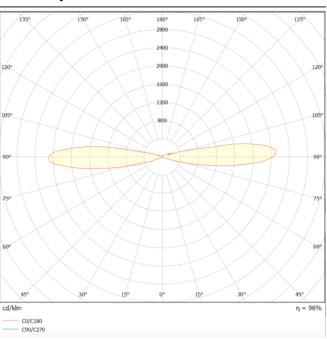
Scheme







Photometry



Cube

Lavov Wall fixture from the family Cube with a power of 2X20W and an optics 25+25 degrees . CCT 3000K. With a total lumen output of 4000 lm and a luminous efficiency of 109,25lm/W. ON-OFF driver. Made in die cast aluminum and finished in grey color. IP65 degree of protection.

Item code	86.0\	N11.2	3			
Product type	Indoor Wall Fixtures & Reading lights					
Category						
Family	Cube					
Pictograms		50 60 Hz	²²⁰ ₂₄₀ V	> 850°	CRI 80	
	SDCM 3	ce	Driver INCL.	50000h L70 B 10	IP 65	
	IK 08					

Product				
Real power (W)	2X9			
Real luminous flux (Lm)	1900			
Luminous efficiency (Lm/W)	105.5			
Beam angle (º)	25+25			
Life time (h)	50000h L70B10			
IP	65			
Colour	grey			
Control gear included	yes			
Control gear	ON-OFF			
Light source	LED			
Type of LED	SAMSUNG 351C CHIPS			
Colour temperature (K)	3000			
IK	IK08			