

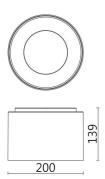


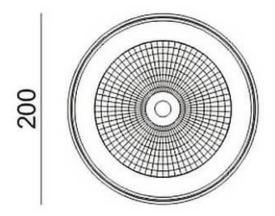
Dimensions

Product dimensions (mm)

Ø200X139 mm

Scheme






212

200

Photometry



TUBULAR-S

Lavov surface mounted downlight from the family TUBULAR-S with a power of 30W and an optics 50 degrees beam angle. CCT 3000K. With a total lumen output of 2500lm and an efficacy of 83.33lm/W . Made in Die Cast Aluminum and finished in Black color. ON-OFF driver.

| Item code | 86.SD01.3331.02 |
|--------------|--------------------|
| Product type | Indoor |
| Category | Surface Downlights |
| Family | TUBULAR-S |
| Pictograms | 220 v |
| | On |

| Product | |
|----------------------------|---------------|
| Real power (W) | 30 |
| Real luminous flux (Lm) | 2500 |
| Luminous efficiency (Lm/W) | 83.33 |
| Beam angle (º) | 50 |
| Life time (h) | 50000h L80B10 |
| IP | IP20 |
| Colour | Black |
| Control gear included | Yes |
| Control gear | ON-OFF |
| Average life time (h) | 30 |
| Colour temperature (K) | 3000 |
| Colour consistency (SDCM) | SDCM<3 |
| CRI | 80 |

