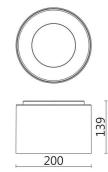


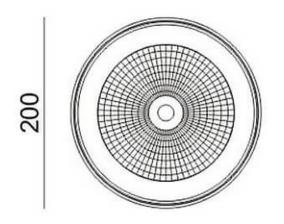


Dimensions

Product dimensions (mm) Ø200X139 mm

Scheme



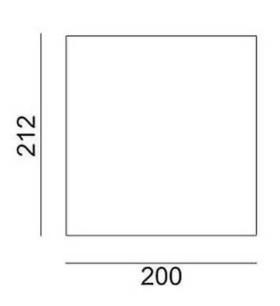


TUBULAR-S

Lavov surface mounted downlight from the family TUBULAR-S with a power of 30W and an optics 50 degrees beam angle. CCT 4000K. With a total lumen output of 2550lm and an efficacy of 85lm/W . Made in Die Cast Aluminum and finished in Black color. ON-OFF driver.

ltem code	86.SD01.3431.02
Product type	Indoor
Category	Surface Downlights
Family	TUBULAR-S
Pictograms	□ 220 v 240 v 850° CRI C€
	On Off IP 50000h L80B10

Product	
Real power (W)	30
Real luminous flux (Lm)	2550
Luminous efficiency (Lm/W)	85
Beam angle (º)	50
Life time (h)	50000h L80B10
IP	IP20
Colour	Black
Control gear included	Yes
Control gear	ON-OFF
Average life time (h)	40
Colour temperature (K)	4000
Colour consistency (SDCM)	SDCM<3
CRI	80



Photometry

